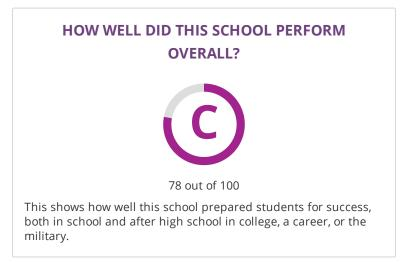

Grades Served PK-5 Student Enrollment Details 790 Students Enrolled District DALLAS ISD Address 4500 BERNAL DR, DALLAS, TX 75212

### CHANGE OVER TIME






Met Standard 89 out of 100 2018-19 **C** 78 out of 100

This section showcases annually the overall grade of this campus to showcase their improvement over time. The overall grade is based on performance in the three domains listed below.

#### **OVERALL PERFORMANCE DETAILS**



#### WHERE DID THIS SCHOOL PERFORM EXCEPTIONALLY WELL?

- × ACADEMIC ACHIEVEMENT IN SCIENCE
- × TOP 25%: COMPARATIVE ACADEMIC GROWTH
- **×** ACADEMIC ACHIEVEMENT IN MATHEMATICS
- × POST-SECONDARY READINESS

- × ACADEMIC ACHIEVEMENT IN ENGLISH LANGUAGE
- ARTS/READING
- ★ TOP 25%: COMPARATIVE CLOSING THE GAPS

Grades Served PK-5 Student Enrollment Details 790 Students Enrolled District DALLAS ISD Address 4500 BERNAL DR, DALLAS, TX 75212

#### **HOW ARE SCORES CALCULATED?**

# STUDENT ACHIEVEMENT

The Student Achievement score is based on STAAR performance only, for this school.

## SCHOOL PROGRESS

	The higher score of Academic Growth or Relativ	Growth or Relative Performance is used.	
Component	:	Score	% of
			grade
Academic Growth	!	57	
Relative Performance	{	81	100%
Total	1	81	100%

#### **CLOSING THE GAPS**

Component	Score	% of grade
Grade Level Performance	50	30.0%
Academic Growth/Graduation Rate	0	50.0%
English Language Proficiency	100	10.0%
Student Achievement	38	10.0%
Total	62	100%