2016-17 School Profile BEN MILAM ELEMENTARY SCHOOL (TEA # 184)



4200 MCKINNEY AV DALLAS, TX 75205

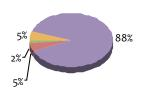
www.dallasisd.org/milam

Principal: ANNA GALVAN (ANNAGALVAN@DALLASISD.ORG)

Phone: 972-749-5600

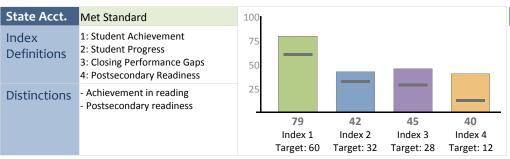
Elementary school with grades K–5 and a PK program in the NORTH DALLAS feeder pattern.

	Attendance Target: 97%		Enroll	ment		% of Grad	de Level	
Grd			N	% Sch	Afr. Am.	Hispanic	White	Other
PK	94.4%	×	32	12%	6%	75%	13%	6%
KN	97.5%	✓	31	12%	6%	84%	6%	3%
1	96.9%	✓	36	14%	8%	86%	3%	3%
2	98.2%	✓	44	17%	2%	95%	2%	-
3	97.6%	\checkmark	35	13%	3%	91%	3%	3%
4	97.7%	\checkmark	45	17%	4%	93%	2%	-
5	98.0%	✓	39	15%	8%	87%	5%	-
ALL	97.7%	✓	262	_	5%	88%	5%	2%

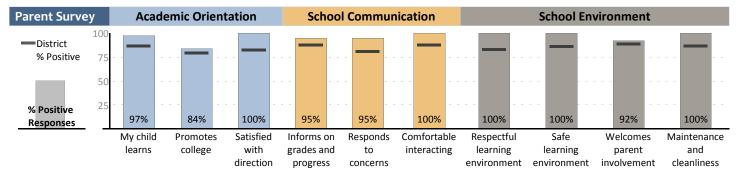


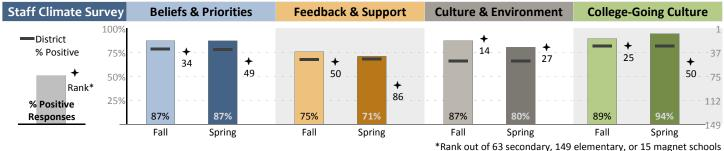
Student Group Enrollment			
		% of S	chool
At Risk	144	55.6%	
ELL	122	47.1%	
Low SES	236	91.1%	
SPED	15	5.8%	
TAG	52	20.1%	

Attendance / Retention		2013-14	20	14-15	20	15-16
Students	Average student attendance rate	97.2%	↑	97.3%	1	97.7%
	Percentage of students absent fewer than 10% of days enrolled at campus	95.0%	1	96.4%	Ψ	95.3%
Teachers	Average number of absences	9.3	•	5.3	1	6.9
	Percentage of teachers who returned to campus from prior year	73.7%	↑	88.9%	↑	89.5%



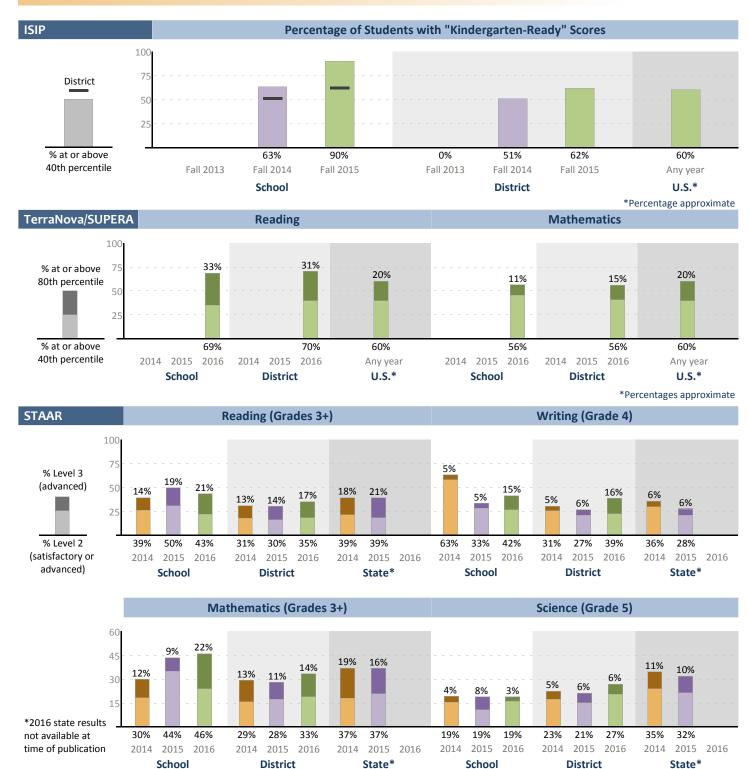






2016-17 School Profile BEN MILAM ELEMENTARY SCHOOL (TEA # 184)





2016-17 School Profile **Elementary School Metric and Term Definitions**



Λ	ttc	 4-	ne	

Student attendance rate	Average of students' attendance rates (number of days in attendance out of number of days enrolled). The Destination 2020					
	target for elementary schools is 97%.					

Students absent fewer than An indicator of how many students are in regular attendance. Percentage of students with fewer than 10% absences (excused or 10% of days enrolled unexcused) is based on a snapshot taken at the end of the fifth six-week grading period.

Enrollment

Number enrolled by grade (N)	Average daily enrollment at the campus during the school year.
Percentage enrolled by grade (% Sch)	Grade-level percentage of total school enrollment.
Percentage in grade by race/ethnicity (% of Grade)	Percentage of students within grade level identified as African American, Hispanic, white, or other. Identification in a category provided by parents/guardians at registration. Students identified as Hispanic are not counted elsewhere.
Percentage enrolled by student group	Counts taken at the end of fifth six-week grading period based on data in student information system. Students may be classified in more than one or no student groups.

Teachers

Teacher absences	Average number of days not at campus, such as for illness or personal business. Counts do not include vacation days or leave.
Teachers returning to campus	Percentage of teachers from previous school year who continued at the school. The number of teachers at the school in both
	current and previous years is divided by the number of teachers in the previous year.

Accountability Rating System for Texas Public Schools

State accountability rating	School must meet targets on at least three indexes to achieve "Met Standard": Index 1 or Index 2, Index 3, and Index 4. Schools
	can earn distinctions for student achievement in math, reading, science, and social studies; top 25% (among comparable schools)
	in student progress; top 25% in closing performance gaps; and postsecondary readiness.

School Effectiveness Index

SEI	A measure of performance on assessments that is relative to other Dallas ISD campuses. Isolates school's effect on student
	outcomes by controlling for differences the school cannot control, such as socio-economic status, neighborhood characteristics,
	and prior-year academic levels.

Parent Survey

Percentage positive responses	Survey conducted in spring. Positive responses include Agree and Strongly Agree. Other responses included Disagree, Strongly
	Disagree, and Neutral.

Staff Climate Survey

Percentage positive responses	Surveys conducted November and May. Positive responses include Agree and Strongly Agree. Other responses included Disagree,
	Strongly Disagree, and Neutral.

Istation's Indicators of Progress (ISIP)

Percentage at or above the	Kindergarten readiness as measured using beginning-of-year ISIP scores. Includes results from English and Spanish assessments.
40th percentile	Students scoring at or above the 40th percentile, based on ISIP's national normative sample, are considered to be kindergarten-
	ready. (Guidelines were developed in 2016 by Evaluation & Assessment, Early Childhood & Community Partnerships, and
	Bilingual/ESL.)

TerraNova/SUPERA

Percentage at or above the 40th percentile	Percentage of students with scores at or above the 40th percentile using a national norm, meaning the score was at or above approximately 40 percent of all other scores in the U.S. Indicator of grade-level performance. TerraNova is an English-language assessement and SUPERA is the Spanish-language equivalent. The district administers the reading, language, and mathematics sections of these assessments to students in grades K-2; only the reading and mathematics are presented.
Percentage at or above the 80th percentile	Percentage of students with scores at or above the 80th percentile using a national norm, meaning the score was at or above approximately 80 percent of all other scores in the U.S. Indicator of advanced performance. Scores above the 80th percentile are a subset of scores above the 40th percentile.

State of Texas Assessment of Academic Readiness (STAAR)	
Percentage at Level 2	Percentage of all tests with satisfactory (Level 2) or higher scores using panel-recommended standards. Statistics include results from all STAAR test types. School's statistics based on results from students in the accountability subset. District and state statistics are based on grade levels at the campus. Satisfactory performance indicates a reasonable likelihood of success in the next grade or course.
Percentage at Level 3	Percentage of all tests with advanced (Level 3) scores. Scores at Level 3 are a subset of scores at Level 2 (satisfactory). Advanced performance indicates a high likelihood of success in the next grade or course.